

SPECIFICATIONS

MAX B1-28	
Component	Pre-loaded enclosure
Size	2x8" (2x200mm)
Nominal Impedance	1/2+2/40hm
Power RMS	1000W
Power MAX	2000W
Volume	37 L
Weight	21.5 KG

MAX B1-28SW	
Component	Subwoofer
Size	8" (200mm)
Nominal Impedance	1+1 0hm
Power RMS	500W
Power MAX	1000W
Freq. response	25-200Hz
Voice Coil	Dual 2.5" PCW
Voice coil former	Aluminum
Cone	Non-Pressed Paper
Dustcap	3D IMPP
Basket	HD steel
Magnet	HQ Ferrite 2x50oz
Suspension	High roll foam w. stitch
Tinsel	Dual silver coated leads

MAX B1-28

THE NEW STANDARD

With the GAS MAX B1 series enclosures we're setting the bar higher than ever. This is the next step in the evolution of the renowned and uncompromising MAX series, crafted for those who demand both superior performance and precision. It's a precisely engineered piece of equipment designed to deliver superior bass with impeccable accuracy.

BRACE FOR BASS

The thick MDF construction and double layer front baffles ensure the enclosure can withstand intense vibrations while maintaining its integrity. Internal bracing adds further reinforcement, eliminating distortion and enhancing efficiency. The glued high strength dado and rabbet joinery design offers exceptional durability, providing a solid foundation for the two powerful 8" subwoofer. The high air flow slot port has been thoroughly optimized to create an immersive listening experience, delivering deep, resonant bass - precision car audio at its finest!

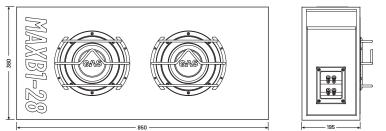
UNMATCHED, IN EVERY WAY

At the core of the MAX B1-28 are two custom-built MAX S18" subwoofers with a HD steel basket, designed to deliver powerful, precise bass. To make sure that the MAX B1 delivers a truly unforgettable experience, we've equipped the subwoofer with a robust 2.5" voice coil and stacked HQ ferrite magnets for a total weight of 100 oz, a non-pressed paper cone, reinforced with Mica minerals, along with dual stitching and high roll foam suspension.

DESIGNED FOR EXCELLENCE


Meticulous. That's the word to describe the MAX B1 series subwoofer enclosures, featuring A-star custom metal bar grilles, providing both protection and a bold look. The black chrome plated push terminals allow for easy impedance optimization, giving you the flexibility to switch between 1/2+2/4 Ohm impedance with ease with the included high-quality jump wires. The included feet allow for precise subwoofer placement, maximizing sound projection and ensuring every decibel is utilized to its full potential.

DIMENSIONS



INCLUDED ACCESSORIES







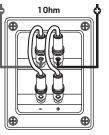
(4pcs)

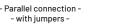
Jump cables (2pcs)

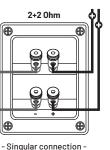
TERMINAL CONNECTIONS

P Screws

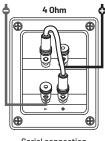
(4pcs)







no jumpers



- Serial connection with jumpers

GAS Audio Power www.gasaudiopower.com www.facebook.com/gasaudiopower

(All product specifications are subject to change without notice)

